

IEC Appliance Inlet C14 with Fuseholder 1- or 2-pole







Screw-on mounting

Snap-in version

Fuse holder "Fingergrip" with voltage selector



70° C

Description

- Panel mount :

Screw-on version from front or rear side, snap-in version front side

- 3 Functions:

Appliance Inlet Protection class I , Fuseholder for fuse-links 5 x 20 mm 1- or 2-pole , with or without voltage selector (step switch)

- V-Lock notch standard
- Meets the requirements of IEC 60335-1 for appliances in unattended use. This includes the enhanced requirements of glow wire tests acc. to IEC 60695-2-11 or -12 &-13.
- Quick connect terminals 4.8 x 0.8 mm

Unique Selling Proposition

- Very compact design
- Components internally wired
- Integrated voltage selector
- V-Lock cord retaining

See below:

Approvals and Compliances

Characteristics

- Available with or without internal connections
- Plug removal necessary for fuse-link replacement
- Suitable for use in equipment according to IEC/UL 62368-1

Other versions on request

- With solder terminals
- Fuse drawer with other voltage values
- For protection class II

References

Alternative: version with line filter KFA

Weblinks

pdf data sheet, html datasheet, General Product Information, Approvals, Distributor-Stock-Check, Accessories, Detailed request for product

Technical Data

| 0A / 250VAC; 50Hz 0A / 250VAC; 60Hz 3 kVAC between L-N 4 kVAC between L/N-PE 1 min/50Hz) | Appliance |
|--|--|
| 3 kVAC between L-N 4 kVAC between L/N-PE | |
| 4 kVAC between L/N-PE | |
| | |
| 1 min/50 Hz) | |
| 1111111/00112/ | Fuseholde |
| 25°C to 70°C | |
| | |
| ront side IP40 acc. to IEC 60529 | Rated Po |
| Suitable for appliances with protection | Ta 23 °C |
| class I acc. to IEC 61140 | Power Ac |
| Quick connect terminals 4.8 x 0.8 mm | 23°C |
| Screw: max 8 mm | |
| Mounting screw torque max 0.5 Nm | Voltage S |
| Snap-in: 1.5/2/2.5 mm | |
| hermoplastic, black, UL 94V-0 | |
| | cont side IP40 acc. to IEC 60529 Guitable for appliances with protection class I acc. to IEC 61140 Quick connect terminals 4.8 x 0.8 mm Gorew: max 8 mm Mounting screw torque max 0.5 Nm Gnap-in: 1.5/2/2.5 mm |

| Protection Class I |
|---|
| 1-/2-pole, Shocksafe category PC2 acc. to IEC 60127-6, for fuse-links 5 x 20 mm |
| 5 x 20: 2W (1 pole)/ 1.6W (2-pole) per pole |
| Admissible power acceptance at higher ambient temperature see derating curves |
| optional, step, 2-4 digits |
| |

Approvals and Compliances

Detailed information on product approvals, code requirements, usage instructions and detailed test conditions can be looked up in Details about Approvals

SCHURTER products are designed for use in industrial environments. They have approvals from independent testing bodies according to national and international standards. Products with specific characteristics and requirements such as required in the automotive sector according to IATF 16949, medical technology according to ISO 13485 or in the aerospace industry can be offered exclusively with customer-specific, individual agreements by SCHURTER.

Approvals

The approval mark is used by the testing authorities to certify compliance with the safety requirements placed on electronic products. Approval Reference Type: KEA

| Approval Logo | Certificates | Certification Body | Description |
|-----------------|---------------|--------------------|--|
| 10 | VDE Approvals | VDE | Certificate Number: 40046508 |
| c SU °us | UL Approvals | UL | UR File Number: E93617 |
| (W) | CCC Approvals | CCC | CCC Certificate Number: 2017180204004083 |

Product standards

Product standards that are referenced

| Organization | Design | Standard | Description |
|--------------|-----------------------|------------------|---|
| <u>IEC</u> | Designed according to | IEC 60320-1 | Appliance couplers for household and similar general purposes |
| <u>IEC</u> | Designed according to | IEC 60127-6 | Miniature fuses. Part 6. Fuse-holders for miniature fuse-links |
| (UL) | Designed according to | UL 498 | Standard for Attachment Plugs and Receptacles |
| GB Group | Designed according to | CSA C22.2 no. 42 | General Use Receptacles, Attachment Plugs, and Similar Wiring Devices |

Application standards

Application standards where the product can be used

| Organization | Design | Standard | Description |
|--------------|--------------------------------|----------------|--|
| <u>IEC.</u> | Suitable for applications acc. | IEC/UL 62368-1 | Audio/video, information and communication technology equipment - Part 1: Safety requirements |
| <u>IEC.</u> | Suitable for applications acc. | IEC 60601-1 | Medical electrical equipment - Part 1: General requirements for basic safety and essential performance |
| <u>IEC</u> | Suitable for applications acc. | IEC 60335-1 | Safety of electrical appliances for household and similar purposes. Meets the requirements for appliances in unattended use. This includes the enhanced requirements of glow wire tests acc. to IEC 60695-2-11 or -12 & -13. |

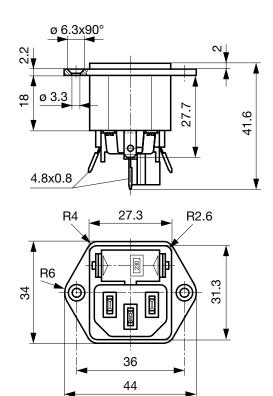
Compliances

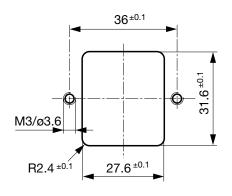
The product complies with following Guide Lines

| Identification | Details | Initiator | Description |
|----------------|--------------------------------|-------------|--|
| C€ | CE declaration of conformity | SCHURTER AG | The CE marking declares that the product complies with the applicable requirements laid down in the harmonisation of Community legislation on its affixing in accordance with EU Regulation 765/2008. |
| UK CA | UKCA declaration of conformity | SCHURTER AG | The UKCA marking declares that the product complies with the applicable requirements laid down in the British Amendment of Regulation (EC) 765/2008. |
| RoHS | RoHS | SCHURTER AG | Directive RoHS 2011/65/EU, Amendment (EU) 2015/863 |
| © | China RoHS | SCHURTER AG | The law SJ / T 11363-2006 (China RoHS) has been in force since 1 March 2007. It is similar to the EU directive RoHS. |
| REACH | REACH | SCHURTER AG | On 1 June 2007, Regulation (EC) No 1907/2006 on the Registration, Evaluation, Authorization and Restriction of Chemicals 1 (abbreviated as "REACH") entered into force. |
| V -Lock | | SCHURTER AG | V-Lock system are based on a matching plug-dose combination. The connector is equipped with a notch intended for use with the latching cordset. The cord latching system prevents against accidental removal of the cordset. |
| 00 | White Paper Glow wire test | SCHURTER AG | Meets the requirements of IEC 60335-1 for appliances in unattended use. This includes the enhanced requirements of glow wire tests acc. to IEC 60695-2-11 or -12 &-13. |
| 900 | Medical Equipment | SCHURTER AG | Suitable for use in medical equipment according to IEC/UL 60601-1 (1 MOOP, 1 MOPP) |

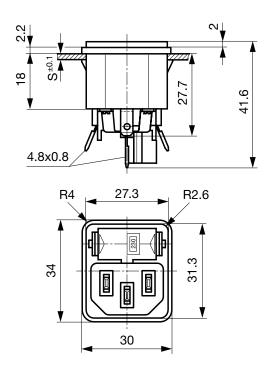
Dimensions [mm]

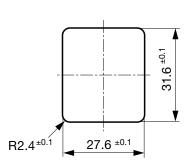
Screw-on mounting type KEA





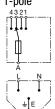
Snap-in mounting type KEA



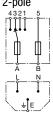


Diagrams

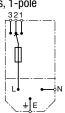
without conn. Voltage Selector 4-positions, 1-pole



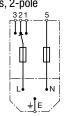
without conn.
Voltage Selector
4-positions, 2-pole



with internal connections Voltage Selector 3-positions, 1-pole



with internal connections Voltage Selector 3-positions, 2-pole



Voltage Selector

2 pos. 1-pole

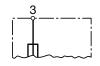


Voltage Selector 2 pos.

2-pole



without voltage selector 1-pole



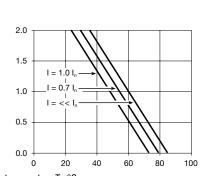
without voltage selector 2-pole



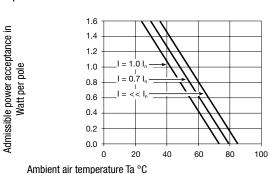
Derating Curves

1-pole





2-pole



Ambient air temperature Ta $^{\circ}\text{C}$

All Variants

| Туре | Panel mounting | Panel Thickness s [mm] | Fuseholder | Voltage Selector | Internally wired | Order Number |
|------|----------------|---------------------------|------------|------------------|------------------|--------------|
| KEA | Snap-in | 1.5 | 1-pole | - | • | 4301.0522 |
| KEA | Snap-in | 2 | 1-pole | - | • | 4301.0523 |
| KEA | Snap-in | 2.5 | 1-pole | - | • | 4301.0524 |
| KEA | Snap-in | 1.5 | 1-pole | - | | 4301.2022 |
| KEA | Snap-in | 2 | 1-pole | - | | 4301.2023 |
| KEA | Snap-in | 2.5 | 1-pole | - | | 4301.2024 |
| KEA | Snap-in | 1.5 | 1-pole | 2 pos. | | 4301.2142 |
| KEA | Snap-in | 2 | 1-pole | 2 pos. | | 4301.2143 |
| KEA | Snap-in | 1.5 | 1-pole | 3 pos. | • | 4301.0022 |
| KEA | Snap-in | 2 | 1-pole | 3 pos. | • | 4301.0023 |
| KEA | Snap-in | 2.5 | 1-pole | 3 pos. | • | 4301.0024 |
| KEA | Snap-in | 1.5 | 1-pole | 3/4 digits | | 4301.2062 |
| KEA | Snap-in | 2 | 1-pole | 3/4 digits | | 4301.2063 |
| KEA | Snap-in | 2.5 | 1-pole | 3/4 digits | | 4301.2064 |
| KEA | Snap-in | 1.5 | 2-pole | - | • | 4301.0502 |
| KEA | Snap-in | 2 | 2-pole | - | • | 4301.0503 |
| KEA | Snap-in | 2.5 | 2-pole | - | • | 4301.0504 |
| KEA | Snap-in | 1.5 | 2-pole | - | | 4301.2002 |
| KEA | Snap-in | 2 | 2-pole | - | | 4301.2003 |
| KEA | Snap-in | 2.5 | 2-pole | - | | 4301.2004 |



| Туре | Panel mounting | Panel Thickness s [mm] | Fuseholder | Voltage Selector | Internally wired | Order Number |
|------|----------------|---------------------------|------------|------------------|------------------|--------------|
| KEA | Snap-in | 1.5 | 2-pole | 2 pos. | | 4301.2122 |
| KEA | Snap-in | 2 | 2-pole | 2 pos. | | 4301.2123 |
| KEA | Snap-in | 2.5 | 2-pole | 2 pos. | | 4301.2124 |
| KEA | Snap-in | 1.5 | 2-pole | 3 pos. | • | 4301.0002 |
| KEA | Snap-in | 2 | 2-pole | 3 pos. | • | 4301.0003 |
| KEA | Snap-in | 2.5 | 2-pole | 3 pos. | • | 4301.0004 |
| KEA | Snap-in | 1.5 | 2-pole | 3/4 digits | | 4301.2042 |
| KEA | Snap-in | 2 | 2-pole | 3/4 digits | | 4301.2043 |
| KEA | Snap-in | 2.5 | 2-pole | 3/4 digits | | 4301.2044 |
| KEA | Screw | - | 1-pole | - | • | 4301.0521 |
| KEA | Screw | - | 1-pole | - | | 4301.2021 |
| KEA | Screw | - | 1-pole | 2 pos. | | 4301.2141 |
| KEA | Screw | - | 1-pole | 3 pos. | • | 4301.0021 |
| KEA | Screw | - | 1-pole | 3/4 digits | | 4301.2061 |
| KEA | Screw | - | 2-pole | - | • | 4301.0501 |
| KEA | Screw | - | 2-pole | - | | 4301.2001 |
| KEA | Screw | - | 2-pole | 2 pos. | | 4301.2121 |
| KEA | Screw | - | 2-pole | 3 pos. | • | 4301.0001 |
| KEA | Screw | - | 2-pole | 3/4 digits | | 4301.2041 |

Most Popular.

Availability for all products can be searched real-time: https://www.schurter.com/en/info-center/support-tools/stock-check-distributors

The fuse drawer is not included and must be ordered separately (see required accessory).

Packaging unit

50 Pcs

Required Accessory

Description

Fusedrawer_2

Fusedrawer for Fuse Links 5x20 mm, with or without Voltage Selector Insert



| Fingergrip-Safe, 2-pole | 3-104-672 |
|---|--------------|
| Fingergrip, 2-pole, Voltage Selector, 110, 150, 220 | 4301.1014.01 |
| Fingergrip, 2-pole, Voltage Selector, 120, 240 | 4301.1014.02 |
| Fingergrip, 2-pole, Voltage Selector, 110, 220 | 4301.1014.03 |



Wire_Harness Wire harness for SCHURTER products



Assorted_Covers Rear Cover

0859.0047



Rear Cover for Power Entry Module



Cord_retaining_kits Cord retaining strain relief

| Flat head, A | 4700.0001 |
|----------------|-----------|
| Countersunk, B | 4700.0002 |

Mating Outlets/Connectors

Category / Description

Appliance Outlet Overview complete



| 4787, Mounting: Screw-on mounting, Appliance Outlet: IEC Solder terminals, 10 A, Suitable for appliances with protection class I | 4787 |
|--|------|
| 4788, Mounting: Snap-in version, Appliance Outlet: IEC Solder / Quick Connect, 10 A, Suitable for appliances with protection class I | 4788 |
| IEC Appliance Outlet F or H, Screw-on Mounting, Front Side, Solder, PCB or Quick-connect Terminal | 5091 |

Connector Overview complete



| 4782 Mounting: Power Cord, 3 x 1 mm 2 / 3 x 18 AWG, Cable, Connector: IEC C13 | 4782 |
|---|---------|
| 4785 Mounting: Power Cord, 3 x 1 mm 2 / 3 x 18 AWG, Cable, Connector: IEC C13 | 4785 |
| 4300-06 Mounting: Power Cord, 3 x 1 mm 2 / 3 x 18 AWG, Cable, Connector: IEC C13 | 4300-06 |
| 4781 Mounting: Power Cord, Cable, Connector: IEC C15 | 4781 |
| 4784 Mounting: Power Cord, 3 x 1 mm² / 3 x 18 AWG, Cable, Connector: IEC C15 | 4784 |

Mating Outlets/Connectors shuttered



Connector Overview complete

| 4783 Mounting: Power Cord, 3 x 1 mm ² / 3 x 18 AWG, Cable, Connector: IEC C13 | 4783 |
|--|------|
| 47 00 Woulding, I ower outs, 5 x I mill / 5 x To Aws, oable, outliedtor, ieu o 15 | 4700 |



Power Cord Overview complete

| VAC13KS, Overview, V-Lock cord retaining, diverse Connector IEC C13, diverse, black | VAC13KS |
|---|---------|
| VAC17KS, V-Lock cord retaining, diverse m, Connector IEC C17, diverse, black / grey / white | VAC17KS |